Appendix 1: CUHK Hong Kong Quality of Life Index Note 1

	2002 (Base year)	2003	2004	2005	2006	2007	2008	2009	2010	2011	2012	2012 compared with 2011
Social sub-index												
Standardized mortality rate (per 1000 standard population)	4.76	4.63	4.63	4.76	5.02	5.02	5.02	5.15	5.15	5.4	5.4#	Same
2. Life expectancy at birth (in year)	4.76	4.75	4.78	4.77	4.81	4.81	4.81	4.83	4.85	4.87	4.87#	Same
Public expenditure on health as a proportion (in percent) of the GDP	4.76	4.76	4.76	4.05	3.70	3.88	3.53	4.05	3.88	4.05	3.91	Worse
Notification rate of notifiable infectious diseases (per 1000 population)	4.76	6.55	5.83	5.81	5.35	4.86	6.48	0.78	5.67	5.58	6.46	Better
5. Stress index	4.76	5.30	5.74	6.05	5.98	6.05	5.69	5.71	5.92	5.83	5.89	Better
6. General life satisfaction index	4.76	4.79	5.03	5.23	5.35	5.25	5.12	5.31	5.31	5.19	5.24	Better
7. Press freedom index	4.76	4.82	4.77	4.83	4.83	4.95	4.93	4.93	4.87	4.85	4.79	Worse
8. Press criticism index	4.76	4.94	4.33	3.75	3.68	3.90	3.98	3.77	3.96	4.11	4.23	Better
9. Government performance index	4.76	4.91	6.29	8.08	8.39	8.73	6.21	6.91	6.60	5.62	6.17	Better
10. Overall crime rate (per 1000 population)	4.76	3.99	4.49	4.68	4.48	4.55	4.73	4.80	4.94	4.95	4.99	Better
Social sub-index	47.62	49.44	50.65	52.01	51.59	52.00	50.5	46.24	51.15	50.45	51.95	Better
Economic sub-index												
11. Housing affordability ratio	4.76	4.95	4.12	3.19	3.54	2.58	1.72	1.18	-0.87	-2.12	-3.46	Worse
12. Real rental index	4.76	5.21	4.95	4.20	4.00	3.51	2.98	3.87	2.94	2.52	2.36	Worse
13. Unemployment rate	4.76	4.38	5.14	5.92	6.48	6.98	7.13	6.17	6.80	7.32	7.37	Better
14. Index of current economic conditions	4.76	5.06	6.22	6.82	6.81	7.26	5.07	5.19	5.98	5.50	5.58	Better
15. Real wage index	4.76	4.77	4.71	4.69	4.68	4.70	4.73	4.71	4.68	4.81	4.88	Better
Public expenditure on education as a proportion (in percent) of the GDP	4.76	4.99	4.99	4.53	4.41	4.06	3.95	5.22	3.83	3.83	3.86	Better
 Age participation rate for first-degree programmes in local universities (in percent) 	4.76	4.94	4.89	4.92	5.17	5.22	5.17	5.17	5.22	5.42	5.64	Better
Economic sub-index	33.32	34.30	35.02	34.27	35.09	34.31	30.75	31.51	28.58	27.28	26.23	Worse
Environmental sub-index												
18. Air index	4.76	4.45	4.51	4.94	4.88	4.87	4.97	5.23	5.18	5.03	5.30	Better
19. Water index	4.76	4.84	5.01	5.16	5.17	5.16	5.23	5.21	5.39	5.57	5.48*	Worse
20. Noise index (per 1000 population)	4.76	5.82	5.30	6.31	6.22	6.54	6.74	6.87	7.02	7.16	7.04	Worse
21. Recycle rate of municipal solid waste	4.76	5.35	5.29	5.65	5.98	5.90	6.24	6.46	6.81	7.04	6.97*	Worse
Environmental sub-index	19.04	20.46	20.11	22.06	22.25	22.47	23.18	23.77	24.4	24.80	24.79	Worse
Quality of Life index	100.00	104.20	105.78	108.34	108.93	108.78	104.43	101.52	104.13	102.53	102.97	Better

Note1 The higher the score, the better the performance of the indicator.

* Forecasted figure

Provisional figure

Revised figure

Appendix 2: Composition of and Data for Compiling the CUHK Hong Kong Quality of Life Index

SOCIAL SUB-INDEX

- 1. Standardized mortality rate (per 1000 standard population)⁽¹⁾ refers to the number of deaths per 1000 standard population.
- 2. Life expectancy at birth (in years) refers to the life expectancy at birth for males and females.
- 3. Public expenditure on health as a proportion (in percent) of the GDP.
- 4. Notification rate of notifiable infectious diseases (per 1000 population) refers to the number of notified infectious diseases per 1000 population.
- 5. Stress index refers to the stress that the Hong Kong people are facing (base rate = 100).
- 6. General life satisfaction index refers to the degree of satisfaction of Hong Kong people with their current lives (base rate = 100).
- 7. Press freedom index refers to the degree of press freedom in Hong Kong (base rate = 100).
- 8. Press criticism index refers to the frequency of criticisms by the press of the Hong Kong Corporation, the Hong Kong SAR Government, and the People's Republic of China Government (base rate = 100).
- 9. Government performance index refers to the degree of satisfaction of Hong Kong people with the performance of Hong Kong SAR Government (base rate = 100).
- 10. Overall crime rate (per 1000 population) refers to the total number of violent and non-violent crimes reported per 1000 population.

ECONOMIC SUB-INDEX

- 11. Housing affordability ratio refers to the annual average of affordable property price (i.e. average property price times 39.9 sq. feet, divided by monthly medium income times 12).
- 12. Real rental index refers to the real rental index for the Hong Kong property market.
- 13. Unemployment rate refers to the seasonally adjusted unemployment rate (in percent).
- 14. Index of current economic conditions refers to the public attitude towards economic conditions in Hong Kong.
- 15. Real wage index⁽²⁾ refers to the real wages for employees up to supervisory level (excluding managerial and professional employees) in all selected industry sectors.
- 16. Public expenditure on education as a proportion (in percent) of the GDP.
- 17. Age participation rate for first-degree programmes in local universities (in percent).

ENVIRONMENTAL SUB-INDEX

- 18. Air index refers to the daily air pollution index.
- 19. Water index refers to the percentage of rivers in Hong Kong categorized as 'good' and 'excellent' by the monitoring station.
- 20. Noise index (per 1000 population) refers to the number of noise complaints received by the Environmental Protection Department and the Police per 1000 population.
- 21. Recycle rate of municipal solid waste refers to the recycle rate (in percent) of solid waste from households and from commercial and industrial sources.

Notes:

- Standardized mortality rate is compiled based on the world standard population published in the 1997-1999 *World Health Statistics Annual*.
- (2) The real wage index is derived by deflating the nominal wage indices by the CPI(A).

Sources

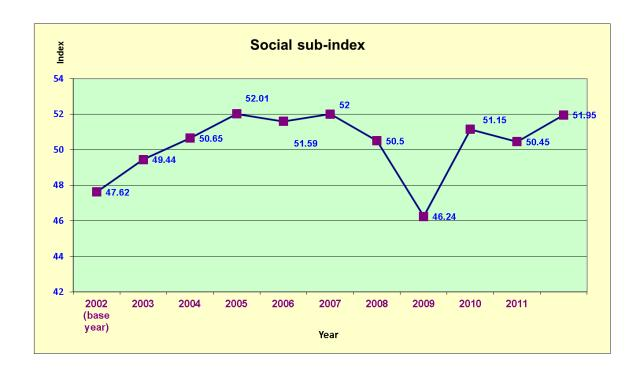
Stress index, general life satisfaction index, press freedom index, press criticism index, government performance index and index of current economic conditions are complied by the Faculty of Social Science of The Chinese University of Hong Kong. All other indices are obtained from the government and related institutions.

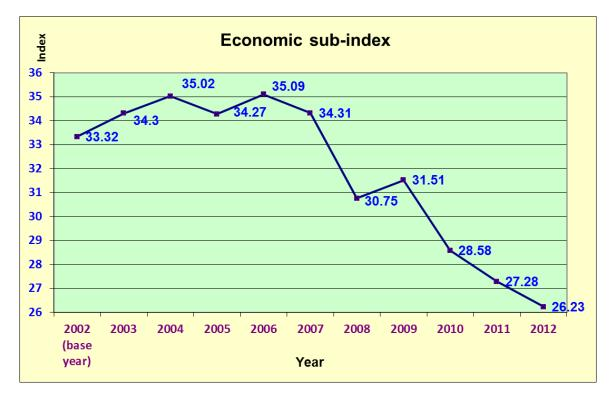
Data for Compiling the CUHK Hong Kong Quality of Life Index

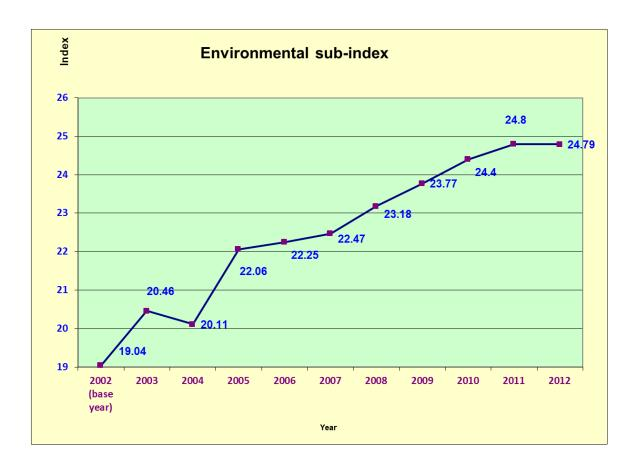
		2002	2003	2004	2005	2006	2007	2008	2009	2010	2011	2012
Soc	ial sub-index											
1.	Standardized mortality rate (per 1000 standard population)	3.70	3.80	3.80	3.70	3.50	3.50	3.50	3.40	3.4	3.2	3.2#
2.	Life expectancy at birth (in	F: 84.5	F: 84.3	F: 84.7	F: 84.6	F: 85.5	F: 85.5	F: 85.5	F: 85.9	F:86.0	F:86.7	F:86.3#
	years)	M: 78.6	M: 78.5	M: 79	M: 78.8	M: 79.4	M: 79.4	M:79.3	M: 79.7	M: 80.1	M:80.3	M:80.6#
3.	Public expenditure on health as a proportion (in percent) of the GDP	2.70	2.70	2.70	2.30	2.10	2.20	2.00	2.30	2.20	2.30	2.22
4.	Notification rate of notifiable infectious diseases (per 1000 population)	3.73	2.33	2.89	2.91	3.27	3.65	2.38	6.85	3.02	3.09	2.40
5.	Stress index	100.00	88.75	79.51	72.95	74.42	72.91	80.36	80.00	75.53	77.45	76.35
6.	General life satisfaction index	100.00	100.68	105.62	109.94	112.47	110.22	107.57	111.66	111.46	109.01	110.10
7.	Press freedom index	100.00	101.22	100.26	101.43	101.55	103.92	103.64	103.54	102.30	101.95	100.72
8.	Press criticism index	100.00	103.75	91.02	78.82	77.25	81.86	83.65	79.15	83.10	86.29	88.77
9.	Government performance index	100.00	103.23	132.23	169.79	176.29	183.48	130.48	145.10	138.62	118.03	129.52
10.	Overall crime rate (per 1000 population)	11.18	12.99	11.81	11.37	11.83	11.67	11.25	11.08	10.76	10.68	10.64
Eco	onomic sub-index											
11.	Housing affordability ratio	4.68	4.49	5.31	6.22	5.88	6.82	7.67	8.20	10.22	11.44	12.76
12.	Real rental index	87.97	79.67	84.55	93.11	96.68	105.27	114.54	98.99	115.38	122.68	125.43
13.	Unemployment rate	7.34	7.93	6.76	5.55	4.69	3.92	3.68	5.17	4.20	3.39	3.31
14.	Index of current economic	76.55	81.32	99.95	109.75	109.48	116.70	81.55	83.40	96.22	88.50	89.72
15.	conditions Real wage index	117.53	117.70	116.35	115.78	115.48	116.08	116.68	116.30	115.45	118.65	120.58
16.	Public expenditure on education as a proportion (in percent) of the GDP	4.10	4.40	4.40	4.00	3.80	3.50	3.40	4.50	3.30	3.30	3.32
17.	Age participation rate for first-degree programmes in local universities (in percent)	17.04	17.70	17.50	17.60	18.50	18.70	18.50	18.50	18.70	19.40	20.20
Env	vironmental sub-index											
18.	Air index	46.90	49.93	49.32	45.10	45.68	45.77	44.83	42.26	42.78	44.27	41.58
19.	Water index	74.40	75.60	78.30	80.80	80.80	80.70	81.70	81.40	84.20	87.07	85.61*
20.	Noise index (per 1000 population)	1.84	1.43	1.63	1.24	1.28	1.15	1.07	1.02	0.97	0.91	0.96
21.	Recycle rate of municipal solid waste	36.30	40.82	40.35	43.09	45.59	44.96	47.58	49.30	51.95	53.65	53.13*

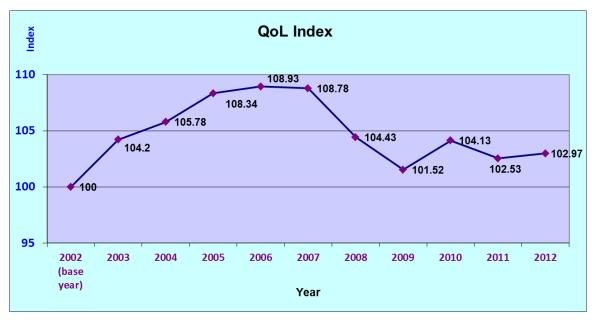
^{*} Forecasted figure# Provisional figureRevised figure

<u>Appendix 3.1: Line Charts of CUHK Hong Kong Quality of Life Index and Sub-indices</u>
The higher the rate, the better performance for the indicator

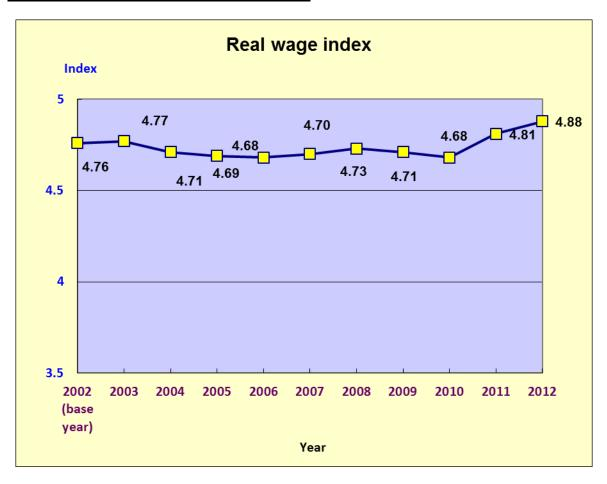


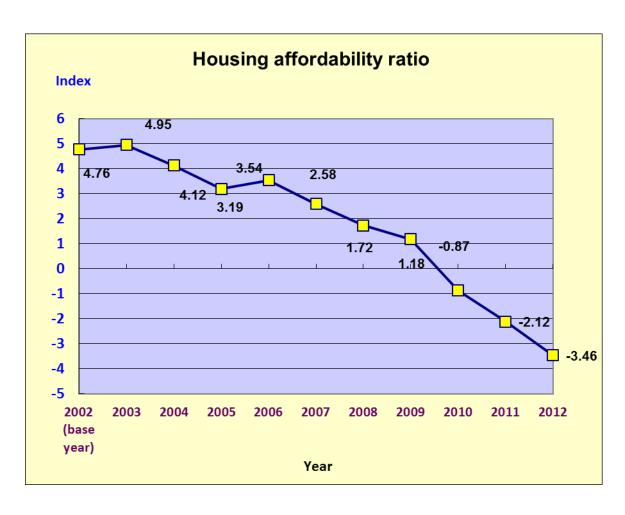


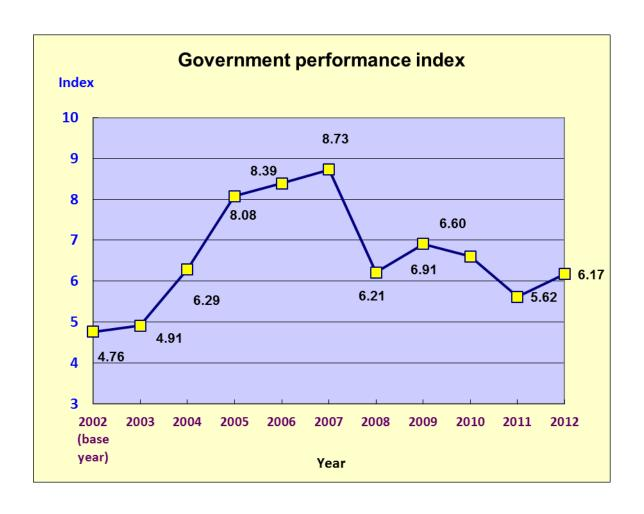




Appendix 3.2: Line Charts of Selected Index

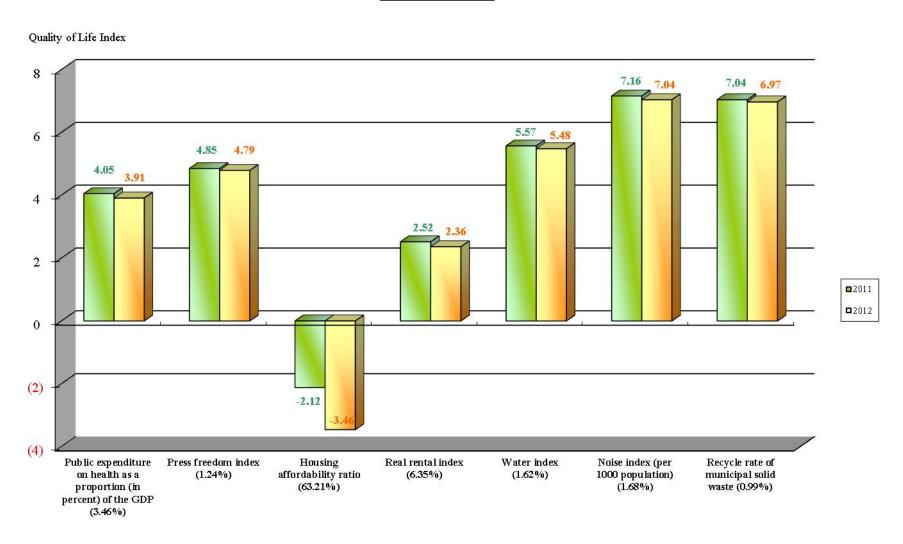






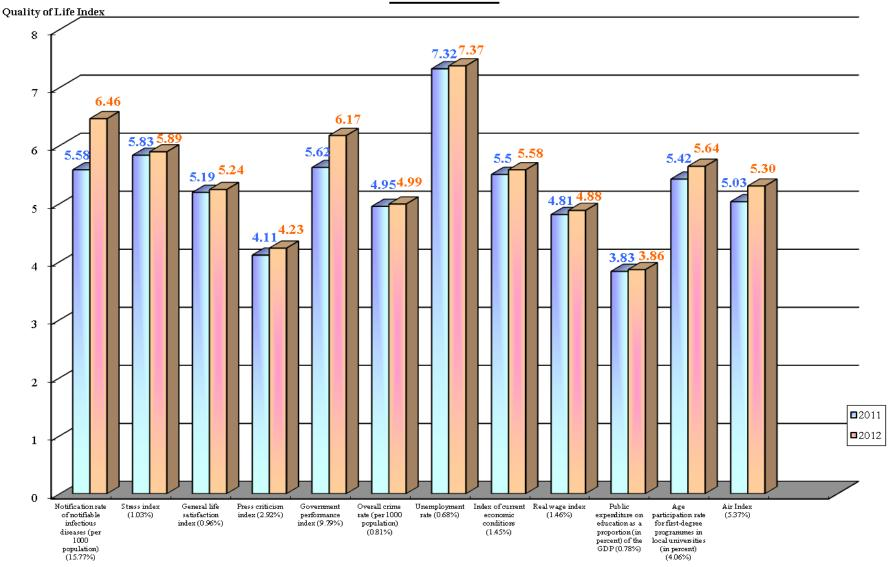
Appendix 4

2011-2012 Quality of Life Indices Worse Indices



Appendix 5

2011-2012 Quality of Life Indices Better Indices



() % increase between 11 and 12

Working Group of the CUHK Hong Kong Quality of Life Index

Prof. Ng Sai Leung

Director, Centre for Quality of Life

Associate Professor,

Department of Geography and Resource

Management, CUHK

Tel: 3943-6527

Email: slng@cuhk.edu.hk

Prof. Ting Kwok Fai

Professor,

Department of Sociology, CUHK

Tel: 3943-6626

Email: kfting@cuhk.edu.hk

Prof. Ng Kai Hon

Assistant Professor,

Department of Government and Public

Administration, CUHK

Tel: 3943-7486

Email: kaihonng@cuhk.edu.hk

Prof. Sunny K.S. Kwong

Associate Professor,

Department of Economics, CUHK

Tel: 3943-8198

Email: kaisunkwong@cuhk.edu.hk

Prof. Paul S.N. Lee

Dean, Faculty of Social Science Professor, School of Journalism and

Communication, CUHK

Tel: 3943-6234

Email: plee@cuhk.edu.hk

Prof. Winnie W.S. Mak Associate Professor,

Department of Psychology, CUHK

Tel: 3943-6577

Email: wwsmak@psy.cuhk.edu.hk

Prof. Tsou Jin Yeu

Professor,

School of Architecture, CUHK

Tel: 3943-6558

Email: jinyeutsou@cuhk.edu.hk

Prof. Chong Tai Leung

Associate Professor,

Department of Economics, CUHK

Tel: 3943-8193

Email: chong2064@cuhk.edu.hk

Prof. Wong Hung Associate Professor.

Department of Social Work, CUHK

Tel: 3943-7510

Email: hwong@cuhk.edu.hk

Prof. Donna S.C. Chu Associate Professor, School of Journalism and Communication, CUHK

Tel: 3943-1908

Email: donnachu@cuhk.edu.hk